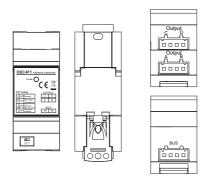
Description: DBC4F1 video distributor with 4 branches and isolation protection function

- Can be used as 4 inputs(outdoor stations) controller or 4 outputs(indoor stations) controller:
- Separate isolation protection without affecting another devices on bus system;
- · Short-circuit indication for convenient maintenance:
- · Periodic self-detection mechanism for recovery.

1. Parts and Functions



IN-USE:Status indicator, it will light up when receives signal.

DIP Switch*DIP 1: Video match switch,the last DBC4F1 at the end of the bus should set ON to match the video impedance.

DIP Switch*DIP 2: Random power, if during power up the power supply goes into short protection due to the surge current, set it to ON to sperate the power on

Bus:Input port,bus connection port.

A,B,C,D:Output port,connect to indoor monitors or door stations.

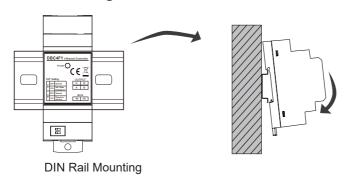
Note:

- Operation mode: Protection mode will be activated once its connected devices
 are short circuited, and power supply for ABCD outputs will be turn off, the
 flashing in-use indicator shows the distributor is in the protection mode.
- Self-detection: System will auto check whether the short circuit is fixed or not, then recover the power supply, and in-user indication will be turn off;
- Detection period: Self-detection will be happened regularly according rules, and in-use indicator will flash rapidly three times when check happens;

1st detection will be happened in 10 seconds after short circuit;

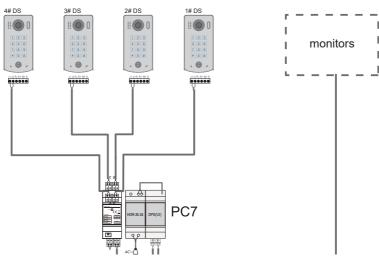
- 2nd detection will be happened in 60 seconds after 1st detection;
- 3rd detection will be happened in 5 minutes after 2nd detection;
- 4th detection will be happened in 10 minutes after 3rd detection;
- 5th hereafter detection will be happened every 30 minutes;

2. Unit Mounting



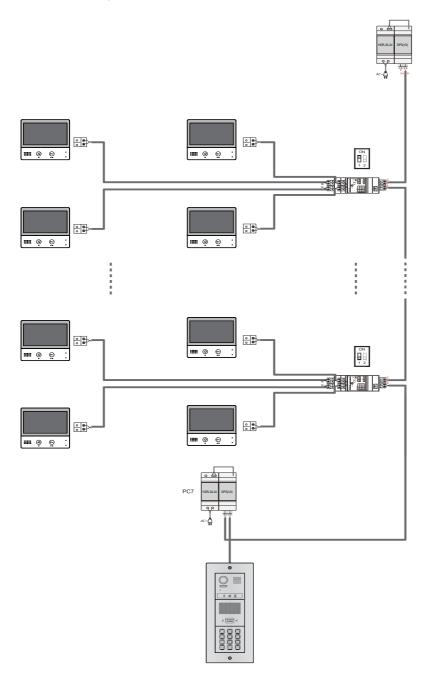
3. System Wiring with DBC4F1

Mulit Door Station Wiring:



Note:DBC4A1 applies to all door station and monitor, the diagram uses DT591 as an example.

Mulit Monitors Wiring:



5. Specification

Power Supply :	DC20~30V
Working Temperature:	-10°C~+40°C;
Wiring:	2 wires (non-polarity);
Dimension:	89(H)×71(W)×45(D)mm

The design and specifications can be changed without notice to the user. Right to interpret and copyright of this manual are preserved.